

# ALZHEIMER'S DISEASE MODELS

Amyloid beta (A $\beta$ ) plaques and neurofibrillary tangles (NFTs) combined with deficits in learning and memory are hallmarks of Alzheimer's Disease. Understanding how plaques and tangles are formed and discovering effective therapeutics that prevent these neurodegenerative processes are important factors for winning the battle against Alzheimer's Disease.

Taconic offers a variety of transgenic rodent models that develop plaques and tangles and can be used for screening of novel drug candidates for treating Alzheimer's and other neurodegenerative diseases.

### FAMILIAL ALZHEIMER'S DISEASE MODELS

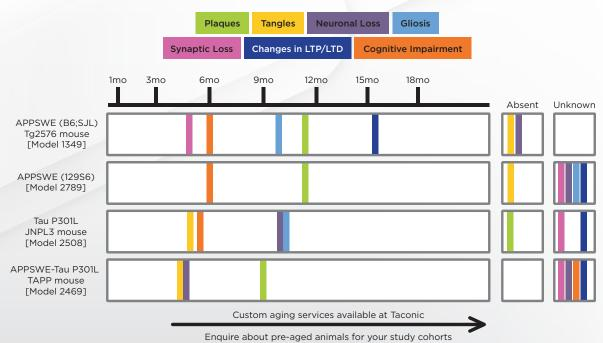
- APPSWE (Tg2576)
- TAU P301L (JNPL3)
- APPSWE-TAU P301L (TAPP)

#### SPORADIC ALZHEIMER'S DISEASE MODELS

HUMANIZED APOE 2/3/4

### TIMELINE OF NEUROPATHOLOGY OF POPULAR ALZHEIMER'S MOUSE MODELS AVAILABLE FROM TACONIC

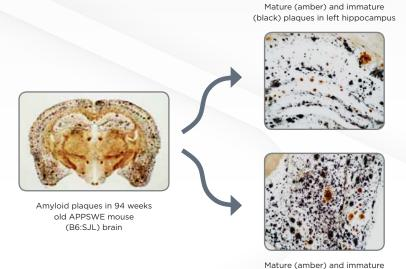


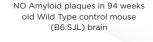


ALZHEIMER'S DISEASE MODELS TACONIC BIOSCIENCES

#### AMYLOID PLAQUE DEVELOPMENT IN APPSWE MOUSE BRAIN

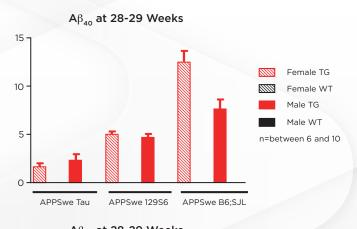
(black) plaques in right amygdala



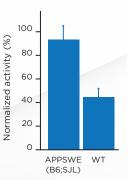




## PATHOGENIC Aβ IN ALZHEIMER'S MOUSE MODELS



### LEARNING DEFICITS IN APPSWE MICE



Impaired trace fear conditioning in 54 weeks old APPSWE mice

© Taconic Biosciences, Inc. All rights reserved. Contents of this publication may not be reproduced in any form without prior permission.

US: 1-888-822-6642 EU: +45 70 23 04 05 INFO@TACONIC.COM



TACONIC.COM 1015